

THE PRE-ENGINEERED

SOLUTION FOR BUILDING

FENCE-READY, CODE

COMPLIANT RETAINING

WALLS EVERY TIME.



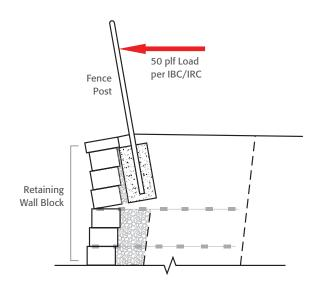
PRESENTING THE INCOMPARABLE SLEEVE-ITTSYSTEM.





DON'T WAIT UNTIL THE RETAINING WALL IS BUILT TO CONSIDER FENCE REQUIREMENTS.

By then it's too late. Addressing fence integration as an afterthought not only significantly reduces the integrity of the existing wall's structure, it often results in the loss of at least three feet of valuable real estate for the entire length of the fence you need along the wall. The Sleeve-It System works within new wall construction, integrating the fence perfectly in every way.



Without The Sleeve-It System





"No more collapsing cardboard tubes or running to a supply house to pick up long lengths of drainage pipe to fabricate into sleeves. The Sleeve-It System also eliminates call backs from the fence contractor trying to figure out how to auger holes through our geogrid."

John Siebert

Pickering Valley Landscape, Inc. Wall Installer since '90

"Using the Sleeve-It System allows my wall crew to install the fence tubes directly behind the wall face and out of the way of my backfill and compaction operation."

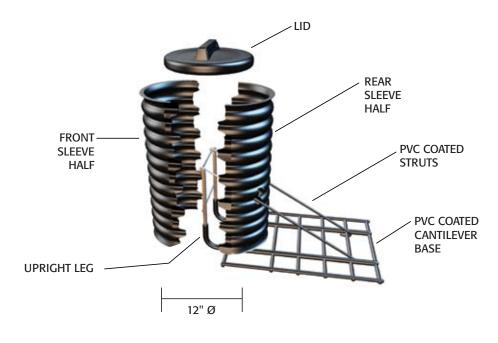
Glen Clarke

C&C Landscaping, Inc. Wall Installer since '93


SLEEVE-IT – THE ENGINEERING BREAKTHROUGH WE'VE ALL BEEN WAITING FOR.

Code compliance and its associated complications and costs, the loss of valuable real estate when retrofitting a fence while creating the required buffer zone, as well as the loss of wall integrity if fence posts are bored directly into an existing wall are all daunting challenges solved by the Sleeve-It System. Those familiar with using the Sleeve-It System have nothing but high praise for this unique technological solution. Once you've experienced it for yourself, rest assured, you too will be wondering how you got along before.

Isometric View of Sleeve-It 1224R System Components.

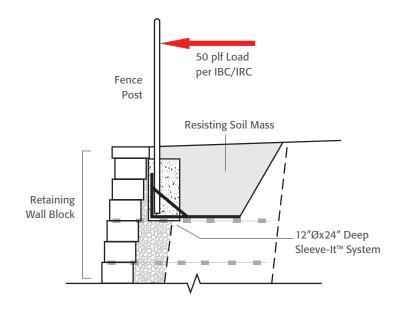


For downloadable details and specifications go to www.fencesleeve.com



HOW IT WORKS.

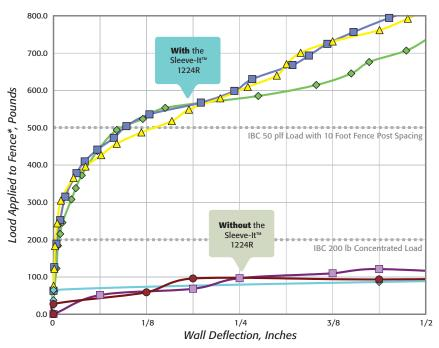
The face of a Segmental Retaining Wall consists of dry stacked, mortarless concrete units. These units cannot resist overturning when a load is applied to a fence post. The Sleeve-It System uses a traditional cantilever design to engage the overlying soil mass, thereby providing resistance to the fence load.



With The Sleeve-It System



THE PROOF IS IN THE TESTING.



* All loads were applied at a height of 48" above grade.

Rigorous laboratory and field-testing have proven without question that the Sleeve-It System's innovative design ensures load transfer from the fence structure to the reinforced soil and away from the block face of the SRW.

The Sleeve-It System meets code requirement for fences and guards as prescribed by Section 1607.7.1 of the 2003 IBC. Fence structures installed in the wall's block face or directly behind it do not meet code, as shown on the bottom of the graph, and the top of the wall simply pushes over.

Why has fence integration with a segmental retaining wall become such a hot topic in recent years? The International Building Code (IBC) of 2003 has recently been adopted at various levels by 48 states. This code clearly defines that a fence is required where a fall hazard is present. To integrate a fence with an existing wall necessary requirements are unachievable without costly design considerations.

What are the specific code requirements when integrating a fence with a retaining wall? IBC section 1607.7.1 states that when a retaining wall reaches the 18" – 48" height range (local municipal dependent), a fall hazard is created. The fence system must also resist concentrated loads ranging from 200 to 500 lbs.

How has fence integration been addressed in the past? By creating a three foot buffer zone between the fence post foundation and wall face, any load applied to the fence system is absorbed by the surrounding soil without affecting the integrity of the wall face.

Why is the buffer zone concept problematic? An SRW should maximize usable real estate, yet often that land use will not be available to the segmental wall face.

- Work stoppages caused by last minute redesigns and lengthy municipal review periods.
- Maintenance and safety issues related to having three feet of "dead space" on the hazard side of the fence.
- During wall installation there is often a loss of production and poor compaction within the integration zone.

Is there more than one size for the Sleeve-It System and what is the appropriate nomenclature? Yes. Think of the Sleeve-It System as a line of products. The Sleeve-It 1224R is currently available for typical commercial/residential applications where the 200 lb concentrated load and up, to a 50 lb plf requirement, is the case. The Sleeve-It 1632R is for implementing vehicular guide rails, light posts, and other site amenities. These units are collectively referred to as the Sleeve-It System. The numbering system defines the diameter and depth of the sleeve with the "R" referring to the steel reinforcement.

THE UNDENIABLE BENEFITS OF THE SLEEVE-IT SYSTEM.

Eliminates Fence
Contractor concerns
about affecting wall
system integrity.

Ensures the **Developer** maximum use of valuable real estate.

Reduces the **Wall Designer's** liability related to fence integration.

Allows the **Wall Contractor** to maintain peak production.

Provides the **Specifier** with a code compliant solution.

Give us a call before your next project at 1-866-843-0500.



Distributed By

Sleeve-It is manufactured exclusively by Advanced Hardscape Solutions™ LLC and distributed by masonry concrete manufacturers worldwide. U.S. Patents and International Patents pending on all aspects of the Sleeve-It System. © 2006 Advanced Hardscape Solutions LLC